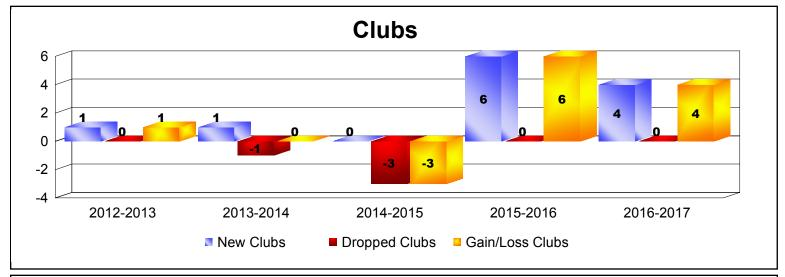
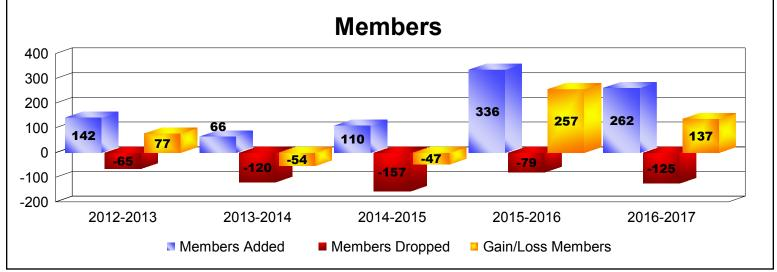
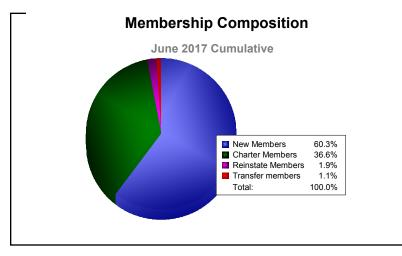
District D 3

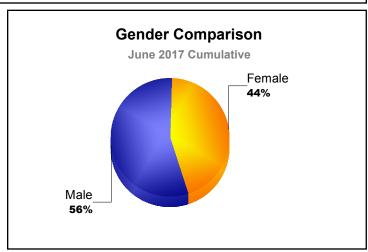
As of June 2017 Cumulative

Year	New Clubs	Dropped Clubs	Gain/ Loss Clubs	New Members	Charter Members	Reinstate Members	Transfer Members	Total Member Added	Total Members Dropped	Gain/ Loss Members
2012-2013	1	0	1	114	27	0	1	142	-65	77
2013-2014	1	-1	0	46	20	0	0	66	-120	-54
2014-2015	0	-3	-3	69	16	23	2	110	-157	-47
2015-2016	6	0	6	162	171	3	0	336	-79	257
2016-2017	4	0	4	158	96	5	3	262	-125	137
Average	2	-1	2	110	66	6	1	183	-109	74









MBR0065 Page 1 of 1 7/21/2017 12:53:07PM